

P-SRF V STERILE AIR PLEATED DEPTH FILTER ELEMENTS

Process Filtration

The P-SRF V filter element is a sterile grade, pleated depth filter element in a stainless-steel body. The improved media configuration provides excellent de-wetting capabilities and exceptionally low differential pressure drop. The sturdy stainlesssteel construction permits more than 150 sterilization cycles at specified conditions and withstands high differential pressures in both flow directions.

The P-SRF V was developed for the safe and sterile filtration of air and other process gases in venting and process applications. The element is efficient to 99.9999995% at 0.2 μ m and 0.02 μ m, and 99.999999991% at 0.03 μ m particles. The P-SRF V is reliable in extreme conditions and fulfills the stringent requirements of food and beverage industries, as well as the pharmaceutical industry.

The depth filter medium is non-fiber releasing and meets the USA requirements for Food Contact Use in accordance with the Code of Federal Regulations (CFR) Title 21 211.72 latest edition and the EU requirements for Food Contact Use according to EC/1935/2004 for indirect food contact use.

The P-SRF V sterile filter elements are a premier option to protect your product and process integrity.



P SRF-V

FEATURES	BENEFITS
Thirteen lengths and multiple connection options	These meet virtually all purification application requirements.
High-quality stainless steel construction ensures excellent mechanical stability, thermal resistance up to 392°F	More than 150 sterilization cycles possible at specific conditions, and is suited for Vapor Phase Hydrogen Peroxide (VPHP) sterilization.
Proprietary three-dimensional binder-free borosilicate depth filter media	Large void volume 95%, is chemically inert and developed specifically for the removal of bacteria and viruses.
Inherently hydrophobic media	Ensures high flow rates, low pressure drop, and excellent dewetting characteristics.
Validated retention of bacteria and viruses	Provides quality assurance control for aseptic applications.
Depth filter medium is non-fiber releasing	All components meet FDA requirements for contact with food in acordance with the Code of Federal Regulations (CFR), Title 21.
The filter element is manufactured according to DIN EN ISO 9001	Globally recognized quality management.
Polydimethylsiloxane (PDMS) coating	Element is caustic-resistant, hydrophobic and fast drying.

APPLICATIONS

The P-SRF V pleated sterile air depth filter element is designed and developed for the following industries and applications:

Industries

- Food and beverage
- **Breweries**

Pharmaceutical

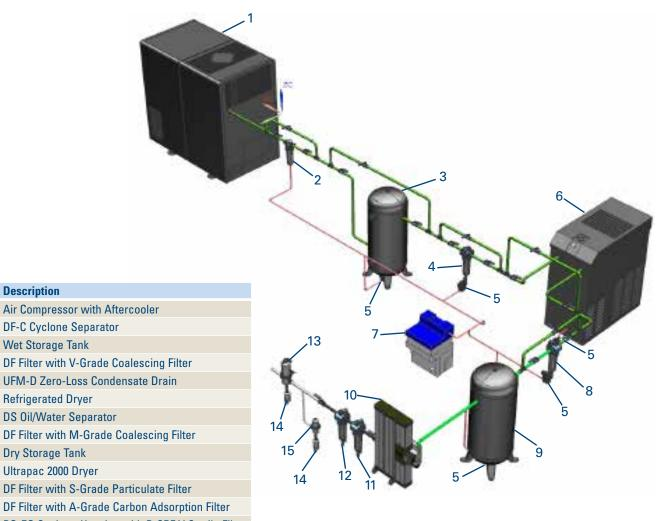
Chemical

- **Applications**
- Tank ventilation •
- Carbon dioxide
- Fermentation air
- **Technical** gases

- Health care and biotech
- Aseptic packaging
- Container aeration

RECOMMENDED STERILE AIR SYSTEM

Installation with variable compressed air demand



- 13 PG-EG Sanitary Housing with P-SRF V Sterile Filter
- 14 Condensate Trap/Drain

Dry Storage Tank

No.

1

2

3

4

5

6

7

8

9

10 11

12

Description

Wet Storage Tank

15 P-EG Housing with P-GS 5 µm Steam Filter

RETENTION OF MICROORGANISMS

The procedure for microbiological evaluation is outlined by HIMA*. The filter element was challenged with a minimum of 10⁷ viable *Brevundimonas diminuta* microorganisms to each square centimeter of effective filtration area. The bacterial challenge is quantified by expressing the filter element efficiency to remove the challenge organism from the challenge suspension as a Log Reduction Value (LRV).

LRV = Log₁₀ (quantity of organisms in the challenge minus quantity of organisms after filtration)

```
Brevundimonas diminutas (>/= 0.2 μm) LRV > 9
```

```
MS2 Coliphage (>/= 0.02 μm) LRV > 9
```

SPECIFICATIONS

Retention Rate	>99.99999995% at 0.2 μm >99.99999995% at 0.02 μm >99.99999991% at 0.003 μm
Filtration Surface	0.31 ft² per 10 inch element (For other element sizes see Correction Factors Filtration Surface Area)
Operating Temperature	-4°F to 392°F
Maximum Differential Pressure	73 psid (-4°F to 392°F), regardless of the system pressure or flow direction
Typical Compressed Air Service Life	12 months
Typical Vent Service Life	6 months

* HIMA - Health Industry Manufcturers Association, known as AdvaMed.

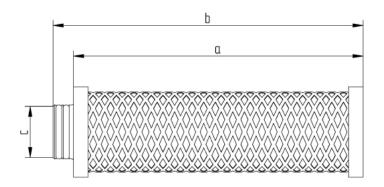
MATERIAL COMPLIANCE (US & EU)

All components of the P-SRF V filter cartridge are FDA listed for food contact use in the Code of Federal Regulations (CFR), Title 21. Donaldson confirms that all materials used for the P-SRF V elements meet regulatory and legislative requirements and guidelines for indirect food contact as detailed in European Regulation (EC) Number 1935/2004.

MATERIALS		CFR TITLE 21
Filter Media	Borosilicate	177.2660
Impregnation	PTFE	177.1520
Upstream Support	304 SS	211.65
Downstream Support	304 SS	211.65
Outer Liner	304 SS	211.65
Inner Liner	304 SS	211.65
End Caps	304 SS	211.65
Poting Compound	Silicone	177.2600
O-Rings Standard	Silicone	177.2600
O-Rings Optional	EPDM FEP over silicone FEP over Viton®*	

* Viton is a registered trademark of DuPont Performance Elastomers L.L.C.

DIMENSIONS



Element	Dime	Correction		
Size	А	В	C*	Factors**
03/10	2.99	3.42	1.18	0.15
04/10	4.09	4.64	1.18	0.20
04/20	4.09	4.64	1.46	0.20
05/20	5.04	5.59	1.46	0.25
05/25	5.04	5.59	1.46	0.34
07/25	7.08	7.64	1.46	0.49
05/30	5.04	5.59	2.40	0.49
07/30	7.08	7.71	2.40	0.70
10/30	10.00	10.63	2.40	1.00
15/30	15.00	15.83	2.40	1.51
20/30	20.00	20.63	2.40	2.02
30/30	30.00	30.63	2.40	3.03
30/50	30.00	30.63	3.50	3.03

UF PUSH-IN CONNECTION

* UF plug connection with double O-Ring ** Correction factors filtration surface area



Element	Dimensions (inches)							
Size	А	В	С					
5″	4.92	7.48	2.22					
10″	9.84	12.40	2.22					
20″	19.68	22.24	2.22					
30″	29.53	32.08	2.22					

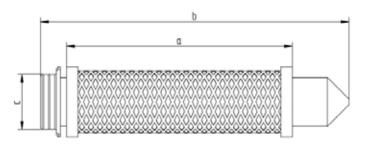
Code 7: 2 x 226 O-Rings, 2 bayonet locking tabs, locating fin

Other end cap configurations available upon request

QUALITY ASSURANCE

All P-SRF V elements have been inspected and released by Quality Assurance as having met the following requirements:

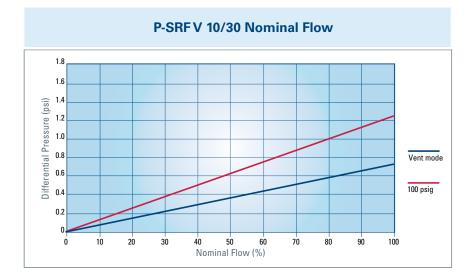
- All filters are fabricated without the use of binders, adhesives, additives or surface active agents.
- All sterile filters are integrity tested according to ASTM D 2986-91 and DIN EN 1822 to verify compliance with established quality and design specifications and to assure consistent and reliable performance.
- A Factory Test Certification according to DIN EN 10204 is available upon request.



TYPE P-SRF	۰V	FLOW AT 7 PSIG (CFM)					
HOUSING	ELEMENT	NOMINAL*	MAXIMUM				
0006	03/10	35	53				
0009	04/10	53	71				
0012	04/20	71	106				
0018	05/20	106	159				
0027	05/25	159	212				
0036	07/25	212	283				
0048	07/30	283	424				
0072	10/30	424	636				
0108	15/30	636	848				
0144	20/30	848	1,131				
0192	30/30	1,131	1,696				
0288	30/50	1,696	2,544				

FLOW CHARACTERISTICS P-SRFV FILTER ELEMENT

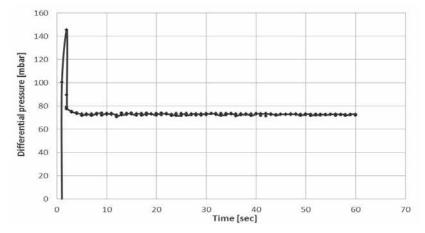
 * The given nominal flow rate in the table represents 100%



PRESSURE (PSIG)	0	1	2	3	4	5	6	7	8	9	10	11	12	13	14	15	16
Correction Factor [-]	0.13	0.25	0.38	0.50	0.63	0.75	0.88	1.00	1.13	1.25	1.38	1.50	1.63	1.75	1.88	2.00	2.13

DE-WETTING CHARACTERISTICS

De-wetting characteristics of a SRF V 10/3 P7 after steaming at 15 psi (250°F) for 30 minutes. Flow is 82 cfm at 30 psi bar absolute. Normal conditions are reached after ~ 20 seconds.



AUTOCLAVING/STEAM STERILIZATION

Cumulative Steaming Time 27	50°F, Saturated Steam: 160 cycles (30 minutes) 70°F, Saturated Steam: 160 cycles (20 minutes) 90°F, Saturated Steam: 160 cycles (10 minutes) ndependent of flow direction; forward and reverse steam flow possible
Vapor Phase Hydrogen Peroxide (VPHP) Suitable 26	66°F @ > 5,000 ppm H ₂ O ₂ , > 50 hours

STERILIZE-IN-PLACE (SIP) PROCEDURE

- With SIP, the filter element and housing remain in place and steam is used to sterilize the filtration system without the need for disassembly.
- The steam used for SIP must be free of rust and other particles.
- Steam pressure must not be allowed to fall below 15 psig throughout the SIP process.
- Condensate must be drained from the system during sterilization.
- Any air trapped in the housing must be vented.
- Upstream and downstream pressure gauges must be used to ensure differential pressure across the filter does not exceed 5 psid during SIP.
- After sterilization, pressurize the system with process air or gas up to the steam pressure used and allow the system to cool until ready for use.
- Always use the lowest possible sterilization temperature to avoid excesss stress on the filter element.

AUTOCLAVE

- Generally, only the filter element is sterilized in an autoclave, but both the housing and element can be sterilized if removed from the process, disassembled and put in the autoclave.
- In addition to the cycle times given above, follow the specific procedures provided with the autoclave in use.

Important Notice

Many factors beyond the control of Donaldson can affect the use and performance of Donaldson products in a particular application, including the conditions under which the product is used. Since these factors are uniquely within the user's knowledge and control, it is essential the user evaluate the products to determine whether the product is fit for the particular purpose and suitable for the user's application. All products, specifications, availability and data are subject to change without notice, and may vary by region or country.



Donaldson Company, Inc. Process Filtration PO Box 1299 Minneapolis, MN 55440-1299 U.S.A.
 Tel
 800-543-3634 (USA)

 Tel
 800-343-3639 (within Mexico)

 Fax
 952-885-4791

processfilters@donaldson.com donaldsonprocessfilters.com



F117010 (10/17) ENG P-SRFV Sterile Air Pleated Depth Filter Elements

© 2017 Donaldson Co., Inc. All Rights Reserved. Donaldson and the color blue are marks of Donaldson Company, Inc. All other marks belong to their respective owners. {Contains Donaldson proprietary technology.}